

Corinne Mensforth @RinTheLabTech

#### Exploring Scientific Storytelling using Museum Curation Techniques

adelaide.edu.au

seek LIGHT

### The Scenario

- Environmental biology teaching laboratories were housed in the Jordan building, built in 1963
- In 2012 the old Union Theatre was demolished and the new building was constructed The Braggs
- Two floors of The Braggs building were dedicated to teaching laboratories
- Opportunity to build customised storage and display facilities for the teaching collection of skeletons, fixed specimens and models





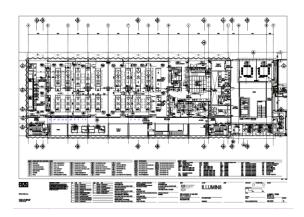
University of Adelaide

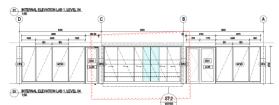


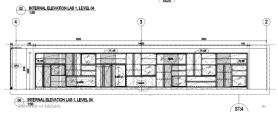


University of Adelaide









## Step 1: Use your networks

#### Dr Emily Jateff

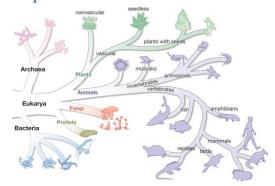
- Curator at the SA Maritime Museum
- Studied maritime archaeology
- Highly experienced in creating temporary exhibitions







Step 2: Learn from the best





University of Adelaide

# Step 2: Learn from the best

Objects can be sorted by:

- Chronology
- Themes
- Taxonomy
- Forms
- Materials
- Geography
- Function



• 114 likes

joerohde A fragment of a Wund jeorobia A fragment of a Wunderkammer or Cabinet of Curuloutiles. In this case, the cabine known in my house as The Tchttchke Cabinet. The thing that makes a Wunderkammer interesting is its non-scientific taxonomy. For example, a grouping based or norundense, including a gamb fail for mo Papas, and orak pail, and weighted practice basebal, and a 30 print of my brain. Or deadly projectiles, like the asorted African. Nate American and prehistoric 16

University of Adelaide

## Step 2: Learn from the best

Emily shared her knowledge in the following areas:

- · Choosing which stories to tell
- · How to design the displays
- Effective labelling
- · Tools of the trade
- Timelines

### Step 3: Choose your stories

#### Ideas included:

- · Highlight research within the School
- · Tell stories of the history of the School
- · Groupings of objects based on evolutionary traits and differences
- Some object collections • that already tell a story



# Step 3: Choose your stories

Final display choices were:

- · Fish research project
- Comparative anatomy
- · History of the teaching collection
- Human evolution
- Embryology

University of Adelaide

- Thermogenic plants
  research project
- Dentition · Bird nests research
  - project

# Tools of the Trade


- Museum Putty
- Display and label production • - Professional production
  - Archetype - In-house production



22



# F-pattern eye tracking

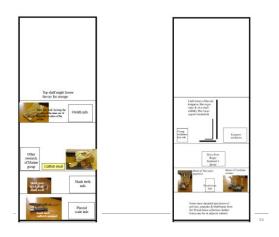


C **B** 4 ST:2 X020

21

University of Adelaide





## Writing for your audience

- · Undergraduate science students
- · University visitors and tours
  - Conferences
  - School groups
  - Bright Sparks holiday program
- · Displays facing out into corridor, rather than in to lab
- · Estimated 5-10 minutes looking at displays
- · Have the most important objects and labels at eye level

### Labelling

"Visitors will read text yet don't want to be overwhelmed by it: well written text that is clear, simple, interesting and easy to read will be read, enjoyed and retained by most visitors.'

Lynda Kelly, Australian Museum, 2015

#### Design

- Keep same design throughout displays • Matte
- Label stands vs decals on • glass
- · Edit, edit, edit!
- · Cut out big words
- Several people to
- proofread the label text to make it more concise

University of Adelaid

# Labelling

University of Adelaide

#### Story label

- 100-200 words
- Split into min. 2 paragraphs
- Introduce the topic or theme

#### **Object label**

- 30-50 words
- Object-specific

University of Adelaide


troduction This label says what your exhibition is about. It can be as big as you like.

Theme label el introduces a majo ion of the exhibition. It eneral information

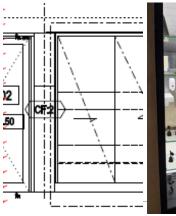





Powerhouse Museum













# Timelines

- How often will displays be changed?
- How many stories can be told?
- How much material is available?
- Budget?
- Researchers leaving the School



University of Adelaide



Dentitio

st thermoregulation

















Monterey Bay Aquarium 43










University of Adelaide

45



Harvard Museum of Natural History

50





49



University of Adelaide





University of Adelaide





271 - 22

9



